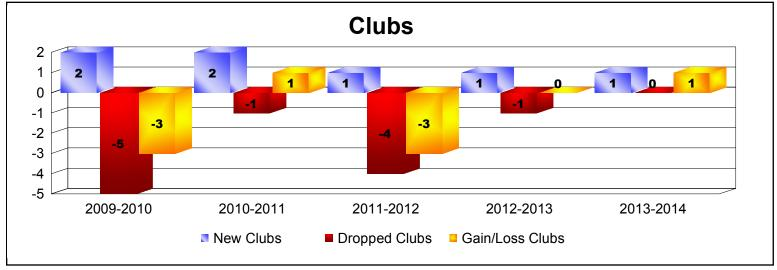
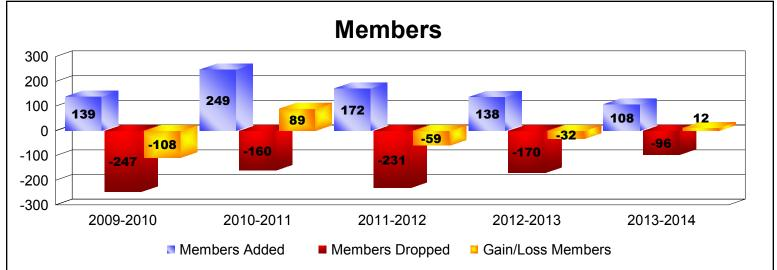
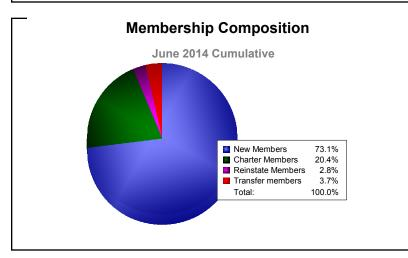
District B 5

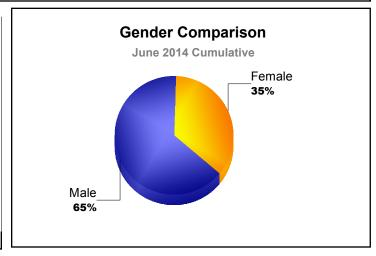
As of June 2014 Cumulative

Year	New Clubs	Dropped Clubs	Gain/ Loss Clubs	New Members	Charter Members	Reinstate Members	Transfer Members	Total Member Added	Total Members Dropped	Gain/ Loss Members
2009-2010	2	-5	-3	61	61	12	5	139	-247	-108
2010-2011	2	-1	1	146	46	56	1	249	-160	89
2011-2012	1	-4	-3	125	25	15	7	172	-231	-59
2012-2013	1	-1	0	91	24	20	3	138	-170	-32
2013-2014	1	0	1	79	22	3	4	108	-96	12
Average	1	-2	-1	100	36	21	4	161	-181	-20









MBR0065 Page 1 of 1 9/2/2014 12:32:33PM